

History of Lenticular and Related Autostereoscopic Methods

By David E. Roberts



History of Lenticular and related Autostereoscopic Methods

By David E. Roberts

© 2003 Leap Technologies, LLC.

All rights reserved. Reproduction or translation of any part of this work beyond that permitted by Section 107 or 108 of the 1976 United States Copyright Act without permission of the copyright owner is unlawful.

Requests for permission or further information should be addressed to:

Leap Technologies, LLC 19264 Seeley Ridge Road Hillsboro, WI 54634-3494

info@leaptechnologies.net

This publication is designed to provide accurate and authoritative information regarding the subject matter covered. However, the author and publisher make no representation or warranties of any kind with regard to the completeness or accuracy of the contents herein and accept no liability of any kind, including but not limited to performance, merchantability, fitness for any particular purpose, or any losses or damages of any kind caused, or alleged to be caused, directly or indirectly from this document.

The Barrier Methods

An autostereoscopic display presents a three-dimensional image to a viewer without the need for special glasses or other impediments (hence "auto" stereo). The first autostereoscopic method to appear was the "barrier" technique, which involved dividing two or more pictures into "stripes" and aligning them behind a series of vertically aligned "opaque bars" of the same frequency. It was first proposed and demonstrated by the French painter G. A. Bois-Clair in 1692. As a viewer walked by his paintings, they would appear to change from one picture to another.

The barrier technique was later proposed using photographic methods independently by both Jacobson and Berthier around 1896. It was first applied by Frederick E. Ives of the U.S. in 1903 and later by Estenave of France in 1906. Coined the "Parallax Stereogram" by Ives, it was essentially a stereo viewing aid placed on the picture instead of at the eyes.

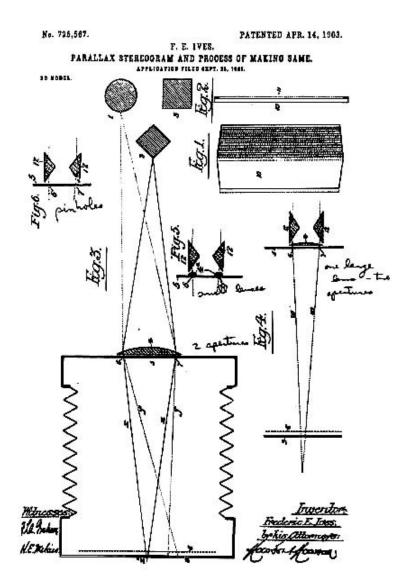


Figure 1. The Parallax Stereogram, as patented by Fredrick E. Ives in 1903.

Besides the Parallax Stereogram, Frederick E. Ives (1856-1937) is also credited for inventing novel approaches to color photography, color "moving" pictures, and the half-tone process that made the publication of photographs in newspapers and magazines possible.

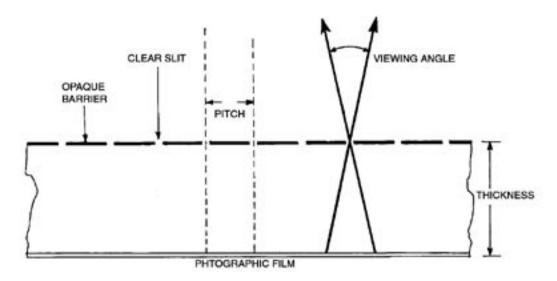


Figure 2. The anatomy of a Parallax Barrier. (Roberts)

The Parallax Stereogram (Figure 1 and 2.) was made up of three elements: (1) a barrier-masking screen, which consisted of vertical opaque lines, separated by clear slits of lesser width. (2) A transparent glass plate behind the barrier screen which created spacing between it and (3) the photographic emulsion that consisted of the picture information divided into fine mosaic image stripes aligned behind each clear aperture.



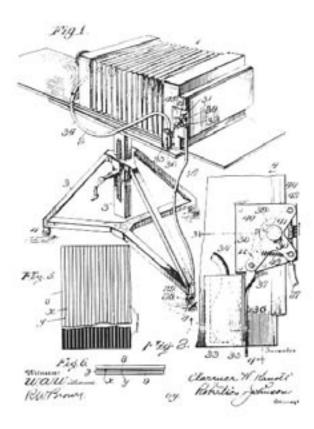
They were made by separately projecting the left and right-eye stereo views through the barrier screen, from precise angles, so as to divide them into narrow vertical image stripes positioned alternately side by side. When the photographic plate was developed and reinstated behind the same barrier screen. the viewer's left-eye would see only the left-eye mosaic stripes and the right-eye would see only the right-eye stripes (see Figure 3). If a fine pitched barrier screen is used, the screen becomes nearly transparent and each eye would see its own corresponding image stripes as a whole composite image, thus receiving the two dissimilar views necessary to realize a three-dimensional impression.

Figure 3. Sight lines though a Parallax Barrier Screen. (Roberts)

Researchers at the Soviet Motion Picture and Photography Research Institute (NIKFI), including S.P. Ivanof, further investigated the concept in the early forties. They constructed a large radial, non-parallel-type barrier screen to project "parallax stereogram" motion pictures. The screen reportedly weighed several tons and required a dedicated theater with specially positioned seating to view.

The fact that the stereo image could only be viewed correctly from a narrow viewing "zone" was the fundamental drawback of parallax stereograms. Excessive side-to-side movement of the head outside the zone would cause the left and right eye views to be switched and be seen by the inappropriate eye. The result of which was a pseudoscopic image where the depth is inverted (foreground appears to be the background and vice versa).

This problem of pseudoscopic zones was resolved for the most part by adding multiple views beyond the two stereo views for a wider range of viewing. This adds a "look around" capability, where the picture moves through a sequence



of stereo views as the viewer moves from side to side, revealing different aspects of an object or scene.

The first method allowing multiple views behind a barrier screen was proposed in January 1915 by Clarence W. Kanolt in his U. S. Patent 1,260,682 issued in 1918 which incorporated a large format camera (Figure 4) which moved the barrier screen between exposures. Kanolt coined the term Parallax Panoramagram to describe his images with multiple stereo views. He also suggested using the camera to create animation.

Figure 4. C.W. Kanolt's Parallax Panoramagram Camera as patented in 1918.

The technique was greatly advanced by the son of Fredrick E. Ives, Herbert E. Ives (1882–1953). He was the first to create images using a large aperture camera lens (a lens with a diameter wider than the interocular distance). His first camera housed a 12" diameter- f2 lens (Figure 5). This permitted an "infinite" or continuous set of views, the resolution of which was defined by the width of the clear line relative to the opaque line in the barrier screen, to enter the camera in one exposure, allowing for human and other moving subjects to be photographed "instantly".

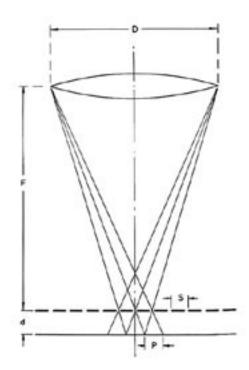


Figure 5. A drawing of "large lens" camera method. (Herbert lves)

Since the parallax panoramagram records only horizontal parallax information, most of the light rays entering the camera through the large round lens were useless. Ives was aware of this and later replaced the large lens with a single small lens similar to an ordinary camera lens, which scanned from left to right in front of the barrier screen, a distance equal to or greater than what was the diameter of the large lens.



Figure 6. Three views of a Parallax Panoramagram. (Herbert Ives)

This technique gave rise to a variety of "scanning" camera systems, which are still in use today. The major contributors to such systems included Douglas Winnek of the U.S. and Prof. Marrice Bonnet of France. These are generally known as scan cameras or Bonnet-style cameras. Ives also experimented with fixed and scanning concave mirrors (figure 7), multiple camera systems (up to fifty at a time), and autostereoscopic movies and other techniques into the early 1940's.

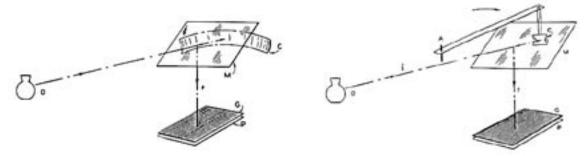


Figure 7. A drawing of the two concave mirror techniques. (Herbert lves)



A well-respected physicist, Herbert lves is perhaps best known as a pioneer of early television with his groundbreaking work at Bell Labs. By the time of his retirement in 1947, lves had published more than 200 papers, and secured more than 100 patents.

Figure 8. Herbert lves (photo courtesy of AT&T).

Parallax barriers became a dramatic tool of advertisers in the 1990's, available through a variety of specialized companies. Stunning large format images developed by Grayson Marshall became well known at airports and New York bus shelters. Some remarkable computer generated barriers (called PshcologramsTM) were created by (Art)ⁿ laboratories in Chicago, which were displayed in science museums and art galleries throughout the world. However, with the advent of readily available lenticular display screens, the parallax barrier methods have all but disappeared, for now.

The Integral Methods

On March 3rd, 1908, physicist Professor Gabriel M. Lippmann (1845-1921) proposed the use of a series of lenses at the picture surface instead of opaque barrier lines. He announced this to the French Academy of Sciences under the title "La Photographie Integral". He was able to record a complete spatial image with parallax in all directions. The process utilized an array of small spherical lenses, known as a fly's-eye lens array (a screen that consisted of a tremendous number of small convex lenses), to both record and playback the image.




Figure 9 . An Integral "Fly's-eye" lens array greatly enlarged. (Roberts)

Lippmann, truly a man before his time, was best known for his invention of the photographic reproduction of true color in 1886. The colors were reproduced by recording standing waves formed within an emulsion layer by the interference of direct and reflected light. He was awarded the Nobel

Prize for the invention in 1908. The invention was, ironically, in essence the first holographic method.



Figure 10. Professor Gabriel M. Lippmann. A self-portrait using his color photographic process (Lippmann).

A number of researchers continued to advance the process of Integral Photography over the last 30 years including, most prominently; Roger de Montebello, Lesley Dudley and Robert Collier of the US, Neil Davis and Malcolm McCormick of the U.K. and Yu. A. Dudnikov and B. K.Rozhkov of the former Soviet Union.




Figure 11. Two views of an 11" x 14" "Integram" photograph by Roger de Montebello. (Roger de Montebello 1977)




Figure 12. An integral image (without the lens) of a woman's face, greatly enlarged. Note that each lens records its own unique picture. (Roberts, Villums 1989) Creating 3-D integral imagery, by digitally interlacing a mulplicity of computer generated two-dimensional views, was first demonstrated in 1978 by Yutaka Igarashi, Hiroshi Murata and Mitsuhiro of Japan. They and others also developed experimental integral television methods. Digitally interlacing integral imagery for high-resolution color pictures was first proposed in 1990. Thousands of experimental images have been produced by a variety of methods exhibiting 3-D, animation and other effects over the years. Although Integral imagery has not yet achieved significant commercial success, its use is inevitable and holds great promise as being a very unique display medium.

The Lenticular Methods

In the late 1920's, several scientists, including Herbert Ives, began to consider simplifying Lippmann's integral (fly's-eye) lens array by incorporating a lenticular lens array. A lenticular lens sheet consists of a linear array of thick planoconvex cylindrical lenses, known individually as "lenticules". The lens sheet is transparent and the rear face, which constitutes the focal plane, is flat. A big advantage was it was optically analogous to the parallax barrier screen, and could therefore draw on a wealth of barrier screen research.

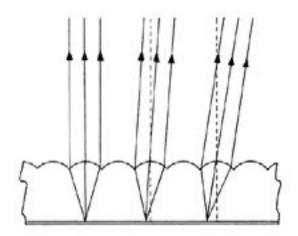


Figure 13. A lenticular lens array (Roberts)

In the 1930's many researchers worked on advancing the technology. There was the British "Lenticulated screen" process, the French method of Josse, and the German "Diacor" method. Ives also attained considerable practical success.

When a lenticular array is coated with a film emulsion at its focal plane and exposed to light rays from a particular angle, once developed it will redirect the light rays in the same approximate direction as the recording angle.

This unique property found its first successful commercial application not as a tool for 3D photography but as a means for producing color motion picture film as the original Kodak Kodacolor process introduced in 1928. Instead of individual stereo images being exposed behind the lenticular screen, individual stripe images relating to red, green, and blue aspects of a single view were recorded and re-combined through a special projection system into a full color image using only black and white emulsion (Figure 14). The process, using a very thin and fine screen of 600 lenses per inch on 16 millimeter film, ran for a number of years with considerable success, and the Eastman Kodak company as recently as 1951 was offering an improved version for the 35mm format.

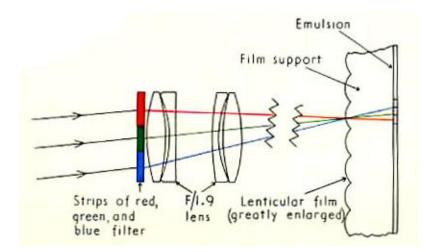


Figure 14. The Kodak Kodacolor Process (R.W.G. Hunt)

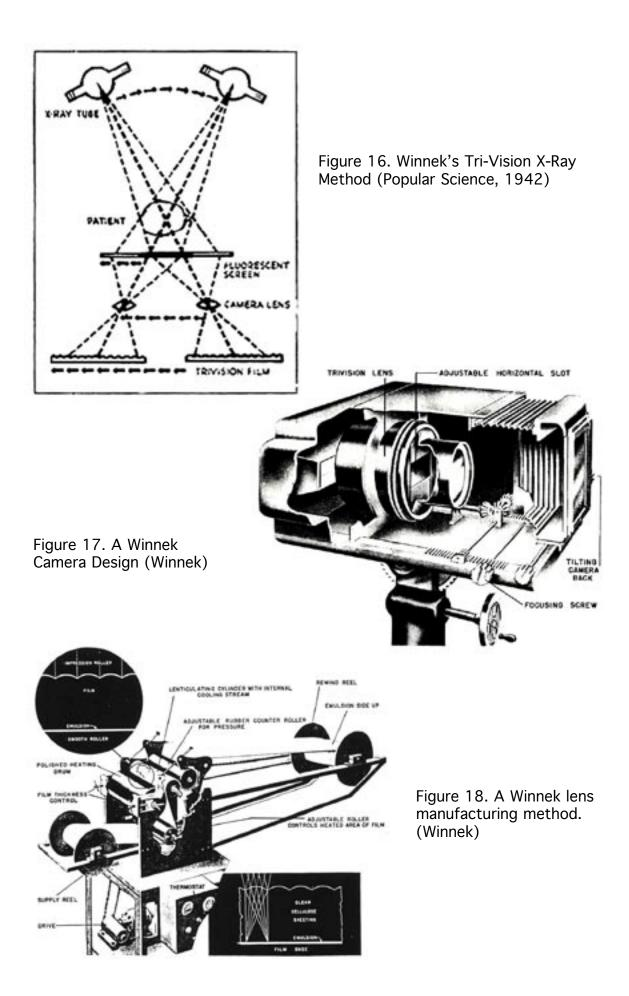
3-D lenticular photography was later greatly advanced by Professor Maurice Bonnet of France, and Doug Winnek and Victor Anderson of the U.S.

Professor Bonnet developed a number of patented camera designs and imaging techniques including electron microscope imaging, amongst many others. His cameras became so widely recognized that most scanning lens cameras are still referred to as a "Bonnet-Style Cameras".



Figure 15. Professor Maurice Bonnet pears though a lenticular screen. (Photo source newspaper L' Express, courtesy of Michéle Bonnet)

Douglas Winnek also was quite prolific in patented camera designs, imaging techniques and lens manufacturing methods (figure 16 through 18). Called "Trivision", his inventions were widely publicized including his approach to auto stereoscopic X-ray photography.



Lenticular techniques showed rapid progress in the 1960's as large corporations recognized its advertising potential. Mass production became a reality on February 25, 1964, when a Look Magazine issue featured the "first ink-printed postcard sized "parallax panoramagram". The black and white still life of the bust of Thomas Edison surrounded by some of his more famous inventions required a 1000-pound camera, tracked in a programmed arc, to photograph. The manufacturing process involved printing the image using a 300 line offset press and a special technique for coating and lenticulating a thin layer of plastic on the image at high speed. The process, known as "Xograph" was developed at Eastman Kodak in Tennessee and was credited to Arthur Rothstein and Marvin Whatmore. Over 8 million copies were sold. Look Magazine followed with a color lenticular on April 7, 1964.

With the growth in the popularity of lenticular in the 1960's, several companies entered the market including Vari-Vue of New York, which was cofounded by Victor Anderson, who contributed greatly to the practical commercial success of the product. Vari-Vue, along with companies such as Crowle Communications, Hallmark, Toppan ("Top Stereo") and Dai-Nippon of Japan and later Optigraphics ("Optipan" and "Linearoptics"), produced a wide variety of products over the next twenty years, including Cracker Jack premiums, Political buttons, 3D baseball cards, postcards, magazine and book covers and point-ofpurchase displays.

By the 1980's, as the novelty value of lenticular wore thin, the only significant manufacturer left in the US was Optigraphics who's success was largely the result of the continued technical expertise of Victor Anderson.

Up to this point, the few companies that produced lenticular products used "proprietary" methods with lenticular screens manufactured only for their internal use. Most of the screens used for lithographic reproduction were heat embossed in PVC. Display lenses were typically injection molded and therefore limited in size. Some non-exclusive lenticular screens were available for experimentation, but were very expensive. For example, large thick lens materials

were being produced for sale by Bernard Jéquier of Switzerland in almost any configuration, but were tooled directly in the plastic and were therefore all oneof-a-kind's.




Figure 19. Bernard Jéquier displays one of his "oneof-a-kind" large lenticular screens (Jéquier)

In the early eighties consumer multi-lens cameras were introduced. The negatives produced from such cameras where sent away to be processed into lenticular prints. The first system to appear was the four-lens Nimslo camera and processing center developed by Alan Lo and Jerry Nims. Nimslo first massproduced the fine-line lenticular material required for their process at Rexham in North Carolina. The key engineer on the project was Ken Conley who is credited for both developing the method of engraving the lenticular pattern in large metal cylinders as well as the method of using a UV curable photopolymer to form the lenticular lens. The lenticular material was then coated with a photographic emulsion by 3M in Italy and later by Kodak in Toronto.

After Nimslo, Alan Lo went on to form the company Image Technology, which introduced a three-lens camera and processing facility. They also hired Ken Conley to mass-produce their emulsion coated fine line lenticular sheet.

In 1996, Conley left Image Technology to form his own company, Micro Lens Technology, to engrave lenticular cylinders for the ink printing industry. Producing lenticular sheets suitable for direct lithographic printing or screen printing was a daunting task. Conley greatly improved both the technology of engraving lenticular patterns, including indexed tooling and elliptical and other designs and the consistency in the extrusion process. Their first development was a lenticular pattern developed specifically for reverse printing by lithography on common printing presses.

Perhaps more important, Micro Lens Technology offered lens engraving services openly to anyone, and a number of plastic extruders became interested in running the material.

Also during this time frame, personal computers became commonplace in the graphic arts industry with the advent of adequate speed, memory and software. This moved the lenticular creation process rapidly from the proprietary inhouse photomechanical domain into the hands of many creative and proficient computer artists with a general understanding of the process. This combined with readily available lenticular sheets created a renewed interest in the product as an effective advertising tool.

For the first time, any ambitious printer that desired to print lenticular now had the means. The market for reverse printed lenticular sheet just about doubled every year in the next five years. The first to seriously offer reverse ink printed lenticular was Richard Guest of Tri-Tech Graphics and American Graphics in Atlanta and then National Graphics in Milwaukee.


The industry was further propelled when a number of large reputable companies entered the market including Kodak with their "Dynamic Imaging" division and Quad Graphics with their photopolymer web press process.

By 1996, lenticular material, hands-on instruction and non-proprietary imaging technology became widely available to the printing industry through distributors such as Lenticular Corporation and, later directly from a select group of plastic sheet extruders including Pacur in Oshkosh Wisconsin. Pacur, currently the largest lenticular extruder in the world, went on to co-develop a unique polyester specifically designed for lenticular, with Eastman Chemical Company, called "Lenstar".

In 1997 Micro Len Technology began to offer large display lenticular sheets it had developed specifically for laminating to images printed by the emerging ink jet technologies. This technology made possible production of just one or a few images rather than the thousands required by lithography. Their display sheets were also well suited for the new large format high-resolution digital film recorders.

The success of the lenticular display industry was greatly influenced by Thomas Marks of Las Vegas, who developed an inexpensive and intuitive interlacing software program, which became widely used. Popular interlacing programs were also developed by Bob Manley of California.

Today lenticular advertising is relatively wide spread, and applications numerous, fueling a hundred year old industry that continues to captivate, develop and grow.



Note from the author:

I believe a complete factual history of lenticular and related autostereographic methods is both useful and important to those who continue to contribute to this industry. This is only a brief version, written for the Internet, of a more extensive text being written for later publication. If you have or know of any information, stories or images you would like to see included, or find any inaccuracies or important omissions in this text, please contact me at info@leaptech nologies.net.

Thank you for your interest!

David E. Roberts

References:

Boltiansky, A. G., and Ovsiannikova, N. A., Stereoscopic Cinematography in the Soviet Pavilion at the Expo-70, Cine-Technology and Television (in Russian), 22-27 (Oct. 1970).

Burckhardt, C. B., Optimum Parameters and Resolution Limitation of Integral Photography, J. opt. Soc. Amer. 58, No.1, 71-76 (Jan. 1968)

Burckhardt, C. B., Collier, R. J., and Doherty,

E. T., Formation and Inversion of Pseudoscopic Images, Appl. Opt. 7, No.3, 627-631 (March 1968).

Burckhardt, C. B., and Doherty, E. T., Beaded Plate Recording of Integral Photographs, Appl. Opt. 8, No. 11, 2329-2331 (Nov. 1976).

Chamberlin, G. R., The Characterization of Lenticular Sheets and Parallax Barriers for S.D Imaging. Proc.

Collender, R. B., The Stereoptip1exer, J. Soc. Photo-opt. Instrum. Eng. 6, No.1, 14-18 (Oct./Nov. 1967).

Collender, R. B., The Stereoscopic Movie System Without Glasses, Information Display, 23-30 (Sept./Oct. 1968).

Conley, K.E., Composite Lenticular Screen Sheet, US Patent, 4,414,316 (Nov. 1983)

Conley, K.E., Apparatus and Method for producing a Flexible Sheet Material Having a Predetermined Surface Characteristic, US Patent, 4,420,502 (Dec. 1983)

Conley, K.E., Thermoset Relief Patterned Sheet, US Patent, 4,420,527 (Dec. 1983)

Conely, K. E., private communication and written contribution (2003).

Davis, N., McCormick, M. and Yang, L., Three-dimensional imaging systems: a new development, Appl. Opt. Vol. 27, no.21 (Nov. 1988)

DeMontebello, R. L., U.S. Patent, 3,503,315 (1970).

DeMontebello, R. L., Wide-angle integral photography-The Integram System, in Proc. 1977 SPIE Annu. Tech. Conf. (San Diego, CA) seminar 10, no. 120-08, Tech Digest pp73-91, (Aug. 1977)

Higuchi, H. and Hamasaki, J., Real-time transmission of three-dimensional images formed by parallax panoramagrams, Appl. Opt., vol. 17, no. 24, pp. 3895-3902, (Dec.1978)

Ives, F. E., U.S. Patent, 666,424 (1901).

Ives, F. E., U.S. Patent, 725,567 (1903).

Ives, H. E., A Camera for Making Parallax Panoramagrams—A Talk Presented at the Michelson Meeting, (Sept. 1-3, 1928).

Ives, H. E., A Camera for Making Parallax Panoramagrams, J. Opt. Soc. Amer. 17, 435-439 (Dec.1928).

Ives, H. E., Motion Pictures in Relief, J. Opt. Soc. Amer. 18, 118-122 (Feb. 1929).

Ives, H. E., Parallax Panoramagrams Made with a Large Diameter Lens, J. Opt. Soc. Amer. 20, 332-342 (June 1930).

Ives, H. E., The Chromolinoscope Revived, J. Opt. Soc. Amer. 20, 343-353 (June 1930).

Ives, H. E., Parallax Panoramagrams for Viewing by Reflected Light, J. Opt. Soc. Amer. 20,585-592 (Oct. 1930).

Ives, H. E., Parallax Panoramagrams Made with a Large Diameter Concave Mirror, J. Opt. Soc. Amer. 20, 597-600 (Nov. 1930).

Ives, H. E., Reflecting Screens for Relief Picture Projection, J. Opt. Soc. Amer. 21, 109-118 (Feb.1931).

Ives, H. E., Optical Properties of a Lippmann Lenticulated Sheet, J. Opt. Soc. Amer. 21,171-176 (March 1931).

Ives, H. E., The Projection of Parallax Panoramagrams, J. Opt. Soc. Amer. 21, 397-409 (July 1931).

Ives, H. E., A Method of Projection in Relief and Color, J. Opt. Soc. Amer. 22,191-198 (April1932).

Jequier, B., Some simple means of realizing 3-D images with standard material in diverse fields of medicine, industry and research, SPIE no.402/37 Geneva (1983)

Jequier, B., Theoretical and Practical Problems of Lenticular Screens, IOP 30 pp.61-65 (1991)

Kanolt, C. W., U.S. Patent, 1,260,682 (1918)

Kaplin, S.H. Theory of Parallax Barriers, J. of the SMPTE Vol. 59 (1952)

Kennedy, C., The Development and Use of Stereo Photography for Educational Purposes, J. SHPTE 26, No.1, 3-17 (Jan. 1936).

Koseki, K., Horiuchi, M., and Suzuki, T., on Three-Dimensional Effect by Lenticular Method, TAGA (Tech. Assoc. of the Graphic Meeting, May 1969, Washington, D.C.

Lippmann, M. G., Epreuves Reversibles Donnant la Sensation du Relief, J. Pbys. 7, 4th series, 821-825 (NOV. 1908).

Marraud A. and Bonnet M., Restitution of a stereoscopic

Mecham, Kirby G.B., Autostereoscopic displays-past and future. SPIE no. 604 (1986)

Norling, J. A., The Stereoscopic Art—A Reprint, J. SMPTE 60, No.3, 286-308 (March 1953).

Okoshi, T., Three-Dimensional Imaging and Television (A Review), J. IECEJ 51, No. 10, 1247-1257 (Oct. 1968).

Okoshi, T., and Ando, K., Characteristics of Stereo screens for Projection-Type Three-Dimensional Imaging, National Convention of the Institute of Television Engineers of Japan, Paper No. 10-15

(Oct. 17, 1969).

Okoshi, T., Optimum Parameters and Depth Resolutio of Lens-Sheet and Projection-Type Three-Dimensional Displays, Appl. Opt. 10, No. 10, 2284-2291 (Oct. 1971).

Okoshi, T., Three-Dimensional Imaging Techniques. New York: Academic, (1976)

Saint Genies, DeLassus, U.S. Patent, 2,139,855 (1934).

Sokolov, A. P., "Autostereoscopy and Integral Photography by Professor Lippmann's Method." Izd. MGU, Moscow State Univ. Press (1911).

The International Symposium on Three Dimensional Image Technology and Arts, pp. 97-100 (1992)

Ueda, M. and Nakayama, H., TV Transmission of Three-Dimensional Scenes by Using Fly's Eye Lenses, Japan J. Appl. Phys. Vol. 16, No.7 (1977)

Ueda, M., Igarashi, Y. and Nakayama, H., 3-D Display System Using a Computer Generated Integral Photograph, Japan J. Appl. Phys. Vol. 17, No.9 (1978)

Valyus, N. A., "Stereoscopy." Focal Press, London, (1966).